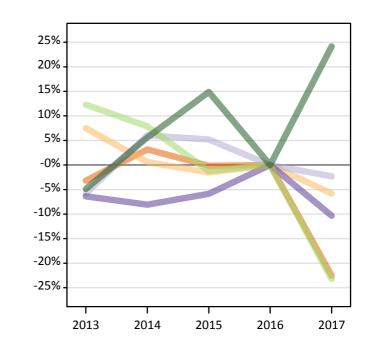
UCAS

B7 Applicants at the 24 March deadline (2017 cycle)

FB.1 Nursing applicants for all courses by domicile group Difference between cycle and 2016 cycle





FB.2 Nursing applicants for all courses by domicile group

Domicile of applicant	2013	2014	2015	2016	2017
England	45,880	48,890	47,320	47,390	36,720
Northern Ireland	2,930	2,740	2,690	2,730	2,570
Scotland	4,840	5,450	5,410	5,140	5,020
Wales	2,910	2,850	2,920	3,100	2,780
UK	56,560	59,940	58,340	58,360	47,090
EU (excluding UK)	1,770	1,700	1,560	1,580	1,210
Not EU	390	430	470	410	510
All	58,720	62,080	60,360	60,350	48,810

Difference between cycle and 2016 cycle

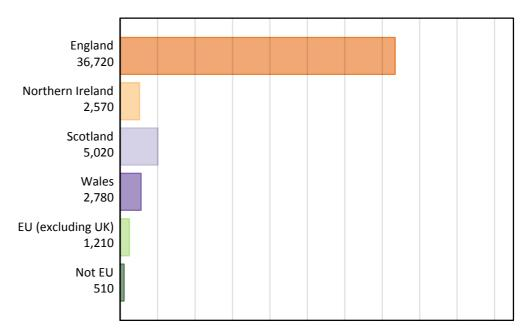
FB.3 Nursing applicants for all courses by domicile group Difference between cycle and 2016 cycle

Domicile of applicant	2013	2014	2015	2016	2017
England	-3%	3%	0%	0%	-23%
Northern Ireland	8%	1%	-2%	0%	-6%
Scotland	-6%	6%	5%	0%	-2%
Wales	-6%	-8%	-6%	0%	-10%
UK	-3%	3%	0%	0%	-19%
EU (excluding UK)	12%	8%	-1%	0%	-23%
Not EU	-5%	6%	15%	0%	24%
All	-3%	3%	0%	0%	-19%

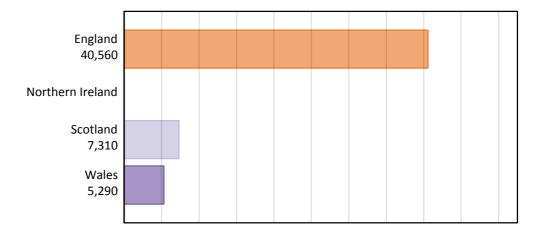
FB.4 Nursing applicants for all courses by country of domicile and provider, 2017 cycle

	Country of provider					
Domicile of applicant	England	Northern Ireland	Scotland	Wales	UK	
England	36,600		780	2,410	36,720	
Northern Ireland	970		750	90	2,570	
Scotland	140		5,000	10	5,020	
Wales	1,500		30	2,580	2,780	
UK	39,220		6,550	5,090	47,090	
EU (excluding UK)	880		660	140	1,210	
Not EU	460		100	60	510	
All	40,560		7,310	5,290	48,810	

FB.5 Nursing applicants for all courses by domicile group



FB.6 Nursing applicants for all courses by country of provider



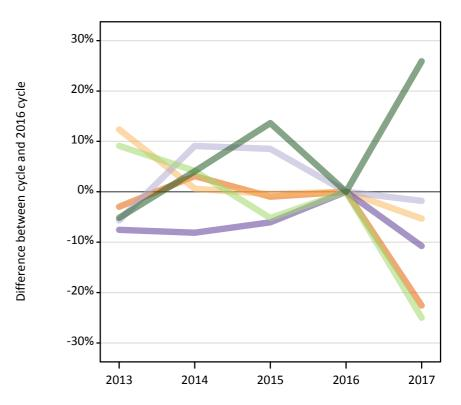
FB.7 Nursing applicants for all courses by country of domicile and provider

Domicile of applicant	Country of provider	2013	2014	2015	2016	2017
England	England	45,750	48,760	47,210	47,300	36,600
	Northern Ireland					
	Scotland	930	1,000	990	950	780
	Wales	2,730	2,740	2,720	2,670	2,410
	UK	45,880	48,890	47,320	47,390	36,720
Northern Ireland	England	1,050	1,070	1,040	1,130	970
	Northern Ireland					
	Scotland	750	750	720	760	750
	Wales	80	60	70	90	90
	UK	2,930	2,740	2,690	2,730	2,570
Scotland	England	230	220	200	230	140
	Northern Ireland					
	Scotland	4,810	5,410	5,380	5,100	5,000
	Wales	10	20	20	10	10
	UK	4,840	5,450	5,410	5,140	5,020
Wales	England	1,580	1,730	1,780	1,730	1,500
	Northern Ireland					
	Scotland	30	40	20	30	30
	Wales	2,700	2,540	2,640	2,840	2,580
	UK	2,910	2,850	2,920	3,100	2,780
UK	England	48,610	51,770	50,230	50,390	39,220
	Northern Ireland					
	Scotland	6,510	7,200	7,110	6,830	6,550
	Wales	5,530	5,360	5,460	5,610	5,090
	UK	56,560	59,940	58,340	58,360	47,090
EU (excluding UK)	England	1,380	1,340	1,270	1,330	880
	Northern Ireland					
	Scotland	770	760	620	630	660
	Wales	280	170	190	170	140
	UK	1,770	1,700	1,560	1,580	1,210
Not EU	England	350	380	400	360	460
	Northern Ireland					
	Scotland	80	90	140	90	100
	Wales	40	60	70	40	60
All	UK	390	430	470	410	510
	England	50,330	53,500	51,910	52,070	40,560
	Northern Ireland					
	Scotland	7,370	8,050	7,860	7,550	7,310
	Wales	5,840	5,590	5,710	5,820	5,290
	UK	58,720	62,080	60,360	60,350	48,810

FB.8 Nursing first time applicants for all courses by domicile group

Difference between cycle and 2016 cycle





FB.9 Nursing first time applicants for all courses by domicile group

Domicile of applicant	2013	2014	2015	2016	2017
England	37,110	39,440	37,870	38,240	29,610
Northern Ireland	2,410	2,160	2,130	2,140	2,030
Scotland	3,950	4,570	4,540	4,190	4,110
Wales	2,360	2,350	2,400	2,560	2,280
UK	45,830	48,510	46,950	47,130	38,030
EU (excluding UK)	1,530	1,460	1,330	1,410	1,050
Not EU	350	380	420	370	460
All	47,710	50,350	48,700	48,900	39,550

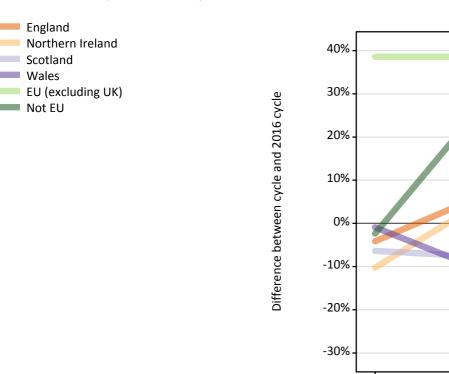
FB.10 Nursing first time applicants for all courses by domicile group

Difference between cycle and 2016 cycle

Domicile of applicant	2013	2014	2015	2016	2017
England	-3%	3%	-1%	0%	-23%
Northern Ireland	12%	1%	0%	0%	-5%
Scotland	-6%	9%	9%	0%	-2%
Wales	-8%	-8%	-6%	0%	-11%
UK	-3%	3%	0%	0%	-19%
EU (excluding UK)	9%	4%	-5%	0%	-25%
Not EU	-5%	4%	14%	0%	26%
All	-2%	3%	0%	0%	-19%

FB.11 Nursing reappliers for all courses by domicile group

Difference between cycle and 2016 cycle



FB.12 Nursing reappliers for all courses by domicile group

Domicile of applicant	2013	2014	2015	2016	2017
England	8,770	9,460	9,450	9,150	7,110
Northern Ireland	520	590	550	580	540
Scotland	900	890	870	960	910
Wales	540	500	520	550	500
UK	10,730	11,430	11,390	11,240	9,070
EU (excluding UK)	240	240	230	170	160
Not EU	40	50	50	40	50
All	11,010	11,720	11,670	11,450	9,270

2013

2014

2015

2016

2017

FB.13 Nursing reappliers for all courses by domicile group Difference between cycle and 2016 cycle

Domicile of applicant 2013 2014 2015 2016 2017 England -4% 3% 0% -22% 3% Northern Ireland -10% 1% -6% 0% -8% Scotland -6% -7% -9% 0% -4% -1% -8% Wales -8% -5% 0% --UK -4% 2% 1% 0% -19% EU (excluding UK) 39% 39% 32% 0% -9% Not EU -2% 19% 26% 9% 0% -All -4% 2% 2% 0% -19%

FB.14 Nursing applicants for all courses by country of domicile and age group

Selected age groups split by first time applicants and reappliers

Domicile of applicant	Age group	2013	2014	2015	2016	2017
England	18	8,980	9,250	9,590	9,410	8,460
	19	5,360	5,670	5,440	5,410	4,390
	19 First time applicant	3,490	3,790	3,640	3,590	3,070
	19 Reapplier	1,870	1,880	1,800	1,830	1,320
Northern Ireland	18	990	890	900	890	890
	19	430	400	360	410	390
	19 First time applicant	170	190	160	170	160
	19 Reapplier	260	210	200	240	240
Scotland	18	1,180	1,240	1,280	1,160	1,150
	19	550	570	520	540	460
	19 First time applicant	280	290	250	260	210
	19 Reapplier	270	280	260	290	250
Wales	18	600	610	680	680	640
	19	310	310	320	350	320
	19 First time applicant	190	200	190	210	180
	19 Reapplier	120	120	130	150	140

FB.15 Nursing aplicants for all courses by country of domicile and age group

Difference between cycle and 2016 cycle for selected age groups split by first time applicants and reappliers

Domicile of applicant	Age group	2013	2014	2015	2016	2017
England	18	-5%	-2%	2%	0%	-10%
	19	-1%	5%	1%	0%	-19%
	19 First time applicant	-3%	6%	1%	0%	-14%
	19 Reapplier	3%	3%	-1%	0%	-28%
Northern Ireland	18	12%	0%	2%	0%	1%
	19	5%	-3%	-13%	0%	-5%
	19 First time applicant	-1%	13%	-6%	0%	-7%
	19 Reapplier	8%	-15%	-18%	0%	-3%
Scotland	18	1%	7%	10%	0%	-1%
	19	1%	4%	-5%	0%	-15%
	19 First time applicant	7%	13%	-1%	0%	-16%
	19 Reapplier	-5%	-3%	-9%	0%	-14%
Wales	18	-11%	-10%	-1%	0%	-5%
	19	-14%	-12%	-10%	0%	-8%
	19 First time applicant	-10%	-6%	-10%	0%	-12%
	19 Reapplier	-18%	-20%	-10%	0%	-3%

FB.16 Technical notes and definitions

Applicants have been able to submit applications for all 2017 courses since early September.

Applicants who submit their applications to UCAS by the January deadline are considered as 'on time' applicants for the large majority of courses offered through UCAS. Some art and design courses have a later deadline of 24 March. Almost all main scheme applications have been received by the 24 March deadline.

This statistical release covers all Main Scheme applicants who submit their applications to UCAS by the January deadline, including those who have applied for courses with a 15 October deadline. Counts of RPAs (records of prior acceptance) are not included.

Subject group 'B7' covers courses related to nursing. These additional tables include applicants who made at least one choice to a 'B7' course by the January deadline. The primary deadline applicant statistics, which include applicants to all courses, are available on the UCAS website.

Applicants to courses in Northern Ireland are not shown to avoid revealing outcomes for individual providers.

Counts of the number of applicants reported have been rounded to the nearest 10 applicants, this may result in instances where totals do not equal the sum of the components. Proportional changes have been rounded to the nearest whole percentage point.

Age

This statistical release uses country-specific age definitions which align with the cut off points for school/college cohorts within the different administrations of the UK. For England and Wales ages are defined on the 31 August, for Northern Ireland on the 1 July and for Scotland on the 28 February the following year. Defining ages in this way matches the assignment of children to school cohorts. For applicants outside of the UK the cohort cut off for England and Wales has been used.

Applicant

A person who has made an application in the UCAS system during the cycle reported, this includes those who submit applications for deferred entry.

Country of provider

An applicant may be counted once for each provider country they have applied to. If an applicant has applied to providers in multiple countries then the applicant is counted once within each country of provider applied to.

Domicile

Declared area of permanent residence. The Channel Islands and the Isle of Man have been assigned as 'Not EU'.

First time applicant

An applicant that did not apply to the UCAS scheme in the previous cycle.

Main Scheme

The main UCAS Undergraduate application scheme, through which up to five providers/courses can be applied to. Opens in September and closes to new applications on 30 June.

Reapplier

An applicant to any subject area through the UCAS scheme in the previous cycle.