# **March Deadline Analysis: Age**



# Nursing applicants by age at the 24 March deadline

# FB.9.1 Applicants by UK country of domicile and age group

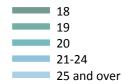
Domicile and age group		2017
England	Under 18	
	18	8,460
	19	4,390
	20	2,610
	21-24	6,080
	25 and over	15,160
Northern Ireland	Under 18	
	18	890
	19	390
	20	210
	21-24	450
	25 and over	630
Scotland	Under 18	
	18	1,150
	19	460
	20	320
	21-24	880
	25 and over	2,170
Wales	Under 18	
	18	640
	19	320
	20	190
	21-24	510
	25 and over	1,120

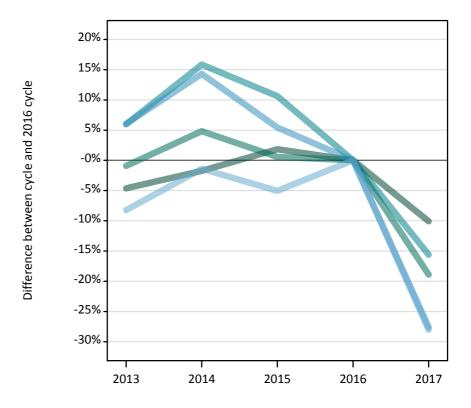
# FB.9.2 Proportions of 18 year olds by UK country of domicile

Domicile and age group	2017	
England	18	1.4%
Northern Ireland	18	3.7%
Scotland	18	2.0%
Wales	18	1.8%

# FB.9.3 Applicants by domicile and age: England

Selected age groups: Difference between cycle and 2016 cycle





Note: The percentage change is not plotted in the above chart for groups with fewer than 500 applicants in any one cycle.

**FB.9.4 Applicants by domicile and age : England** All age groups

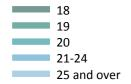
Domicile and age group		2013	2014	2015	2016	2017
England	Under 18					
	18	8,980	9,250	9,590	9,410	8,460
	19	5,360	5,670	5,440	5,410	4,390
	20	3,280	3,590	3,430	3,100	2,610
	21-24	8,910	9,610	8,860	8,400	6,080
	25 and over	19,330	20,760	19,990	21,060	15,160

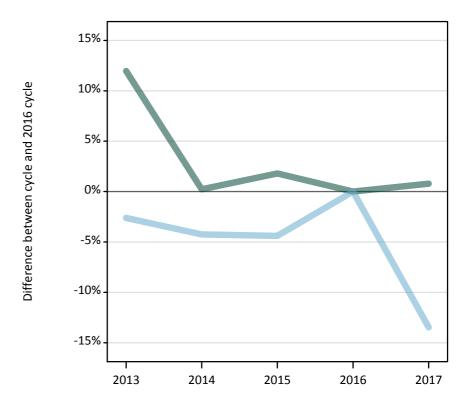
**FB.9.5 Applicants by domicile and age : England** All age groups: Difference between cycle and 2016 cycle

Domicile and age group		2013	2014	2015	2016	2017
England	Under 18					
	18	-5%	-2%	2%	0%	-10%
	19	-1%	5%	1%	0%	-19%
	20	6%	16%	11%	0%	-16%
	21-24	6%	14%	5%	0%	-28%
	25 and over	-8%	-1%	-5%	0%	-28%

# FB.9.6 Applicants by domicile and age: Northern Ireland

Selected age groups: Difference between cycle and 2016 cycle





Note: The percentage change is not plotted in the above chart for groups with fewer than 500 applicants in any one cycle.

**FB.9.7 Applicants by domicile and age : Northern Ireland** All age groups

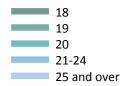
Domicile and age group		2013	2014	2015	2016	2017
Northern Ireland	Under 18					
	18	990	890	900	890	890
	19	430	400	360	410	390
	20	240	240	230	210	210
	21-24	560	520	500	490	450
	25 and over	710	700	700	730	630

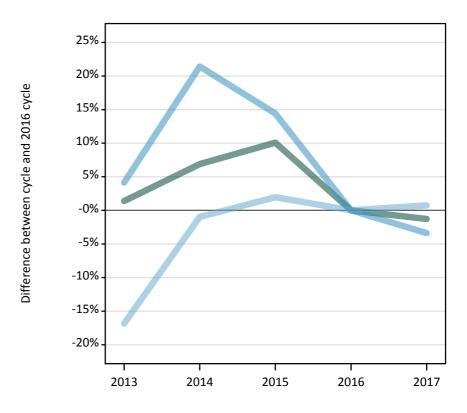
**FB.9.8 Applicants by domicile and age : Northern Ireland** All age groups: Difference between cycle and 2016 cycle

Domicile and age group		2013	2014	2015	2016	2017
Northern Ireland	Under 18					
	18	12%	0%	2%	0%	1%
	19	5%	-3%	-13%	0%	-5%
	20	18%	15%	12%	0%	0%
	21-24	13%	7%	1%	0%	-9%
	25 and over	-3%	-4%	-4%	0%	-13%

# FB.9.9 Applicants by domicile and age: Scotland

Selected age groups: Difference between cycle and 2016 cycle





Note: The percentage change is not plotted in the above chart for groups with fewer than 500 applicants in any one cycle.

**FB.9.10 Applicants by domicile and age : Scotland** All age groups

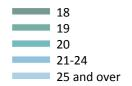
Domicile and age group		2013	2014	2015	2016	2017
Scotland	Under 18					
	18	1,180	1,240	1,280	1,160	1,150
	19	550	570	520	540	460
	20	340	360	340	330	320
	21-24	950	1,110	1,050	920	880
	25 and over	1,790	2,130	2,190	2,150	2,170

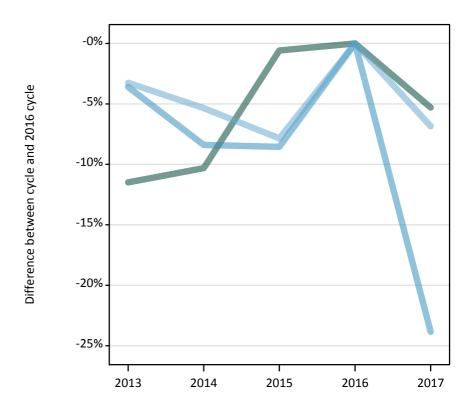
**FB.9.11 Applicants by domicile and age : Scotland** All age groups: Difference between cycle and 2016 cycle

Domicile and age group		2013	2014	2015	2016	2017
Scotland	Under 18					
	18	1%	7%	10%	0%	-1%
	19	1%	4%	-5%	0%	-15%
	20	2%	8%	0%	0%	-4%
	21-24	4%	21%	14%	0%	-3%
	25 and over	-17%	-1%	2%	0%	1%

# FB.9.12 Applicants by domicile and age: Wales

Selected age groups: Difference between cycle and 2016 cycle





Note: The percentage change is not plotted in the above chart for groups with fewer than 500 applicants in any one cycle.

**FB.9.13 Applicants by domicile and age : Wales** All age groups

Domicile and age group		2013	2014	2015	2016	2017
Wales	Under 18					
	18	600	610	680	680	640
	19	310	310	320	350	320
	20	190	190	210	200	190
	21-24	640	610	610	670	510
	25 and over	1,160	1,130	1,100	1,200	1,120

# FB.9.14 Applicants by domicile and age: Wales

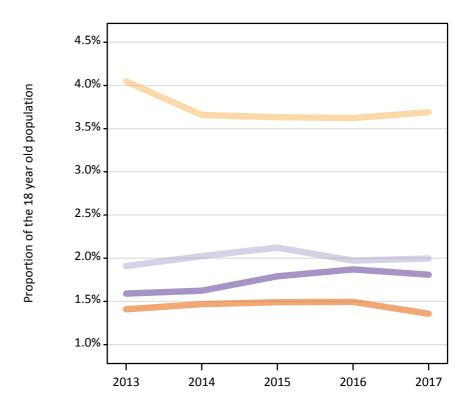
All age groups: Difference between cycle and 2016 cycle

Domicile and age group		2013	2014	2015	2016	2017
Wales	Under 18					
	18	-11%	-10%	-1%	0%	-5%
	19	-14%	-12%	-10%	0%	-8%
	20	-4%	-8%	6%	0%	-5%
	21-24	-4%	-8%	-9%	0%	-24%
	25 and over	-3%	-5%	-8%	0%	-7%

# FB.9.15 Application rates for 18 year olds by UK country of domicile

18 year old applicants as a proportion of the 18 year old population





**FB.9.16 Application rates for 18 year olds by UK country of domicile** 18 year old applicants as a proportion of the 18 year old population

Domicile and age group		2013	2014	2015	2016	2017
England	18	1.4%	1.5%	1.5%	1.5%	1.4%
Northern Ireland	18	4.0%	3.7%	3.6%	3.6%	3.7%
Scotland	18	1.9%	2.0%	2.1%	2.0%	2.0%
Wales	18	1.6%	1.6%	1.8%	1.9%	1.8%

#### FB.9.17 Technical notes and definitions

Applicants have been able to submit applications for all 2017 courses since early September.

People who submit their applications to UCAS by the January deadline are considered 'on time' applicants for the large majority of courses offered through UCAS. Some art and design courses have a later deadline of 24 March. Almost all main scheme applications have been received by the 24 March deadline.

Subject group 'B7' covers courses related to nursing. These additional tables include applicants who made at least one choice to a 'B7' course by the January deadline. The primary deadline applicant statistics, which include applicants to all courses, are available on the UCAS website.

Counts of the number of applicants reported have been rounded to the nearest 10 applicants, this may result in instances where totals do not equal the sum of the components. Proportional changes have been rounded to the nearest whole percentage point.

Applicants under the age of 18 are not shown, to avoid revealing data for any individual.

In Scotland there is a substantial component (around one third of young full-time higher education) where admissions are not processed through UCAS. Consequently, for Scotland, this report reflects the trends in applications that are recruited through UCAS and not, as elsewhere in the UK, full-time undergraduate study in general.

## Age

This statistical release uses country-specific age definitions which align with the cut off points for school/college cohorts within the different administrations of the UK. For England and Wales ages are defined on the 31 August, for Northern Ireland on the 1 July and for Scotland on the 28 February the following year. Defining ages in this way matches the assignment of children to school cohorts. For applicants outside of the UK the cohort cut off for England and Wales has been used.

## **Applicant**

A person who has made an application in the UCAS system during the cycle reported (including applications for deferred entry). Records of prior acceptance (RPAs) are excluded.

# **Application**

An application to a course at a provider made by an applicant in the UCAS main scheme. Applicants may make up to five main scheme applications.

## Country of provider

An applicant may be counted once for each provider country they have applied to in the main scheme. If an applicant has applied to providers in multiple countries then the applicant is counted once within each country of provider applied to.

This statistical release excludes a small number of applications to a provider based in the EU.

#### Domicile

Declared area of permanent residence. The Channel Islands and the Isle of Man have been assigned as 'Not EU'.

## First time applicant

An applicant that did not apply to the UCAS scheme in the previous cycle.

## Main scheme

The main UCAS application scheme through which up to five providers/courses can be applied to. This opens in September and closes to new applications on 30 June the following year.

# Reapplier

An applicant that applied to the UCAS scheme in the previous cycle.

## Subject group

The JACS3 classification used to classify courses into subject groups.

Tariff group of provider Providers are grouped as higher, medium or lower tariff based on their average levels of attainment of their accepted applicants (summarised through UCAS Tariff points) in recent cycles. Each group of providers accounted for around a third of all UK 18 year old acceptances in recent cycles.