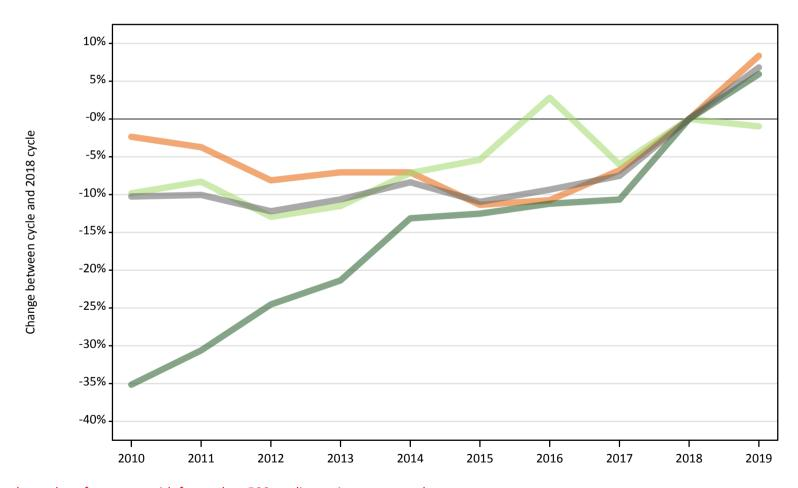
October Deadline Analysis: Reapplicants



Applicants for courses with 15 October deadline by reapplication status at the 15 October deadline

A.3.1 First-time applicants for courses with 15 October deadline by domicile group Difference between cycle and 2018 cycle

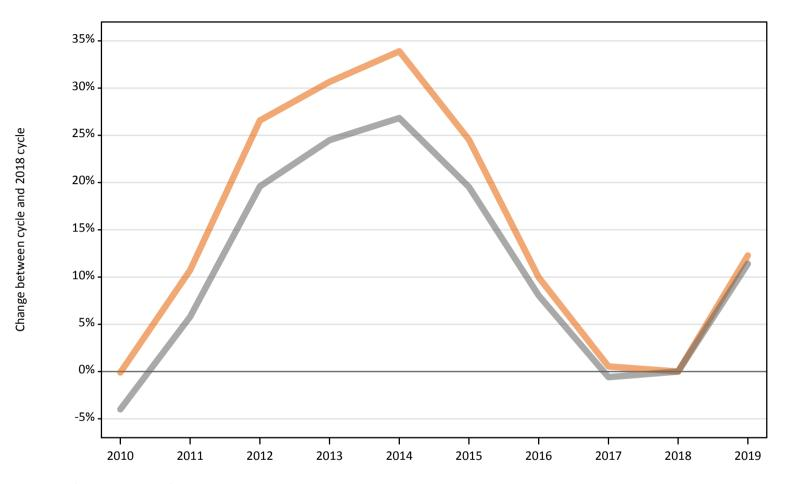




A.3.2 Reapplicants for courses with 15 October deadline by domicile group

Difference between cycle and 2018 cycle





A.3.3 Applicants for courses with 15 October deadline by reapplication status and domicile group

Applicant status and domicile group		2010	2011	2012	2013	2014	2015	2016	2017	2018	2019
First-time applicant	UK	36,860	36,340	34,690	35,080	35,090	33,460	33,690	35,190	37,750	40,910
	EU (excluding UK)	5,560	5,660	5,370	5,460	5,730	5,840	6,340	5,800	6,170	6,110
	Not EU	7,850	8,400	9,130	9,520	10,510	10,590	10,750	10,810	12,100	12,820
	All domiciles	50,270	50,390	49,190	50,060	51,330	49,890	50,780	51,800	56,020	59,830
Reapplicant	UK	4,220	4,670	5,340	5,520	5,650	5,260	4,640	4,240	4,220	4,740
	EU (excluding UK)	500	550	490	510	500	500	520	440	440	500
	Not EU	490	510	640	720	720	720	690	700	760	790
	All domiciles	5,200	5,730	6,480	6,740	6,870	6,480	5,850	5,390	5,420	6,040
All	UK	41,080	41,010	40,030	40,600	40,740	38,720	38,330	39,440	41,970	45,650
	EU (excluding UK)	6,060	6,210	5,870	5,970	6,230	6,340	6,860	6,240	6,610	6,610
	Not EU	8,340	8,910	9,770	10,240	11,230	11,310	11,440	11,510	12,860	13,610
	All domiciles	55,470	56,120	55,670	56,810	58,200	56,360	56,630	57,190	61,440	65,870

A.3.4 Applicants for courses with 15 October deadline by reapplication status and domicile group Difference between cycle and 2018 cycle

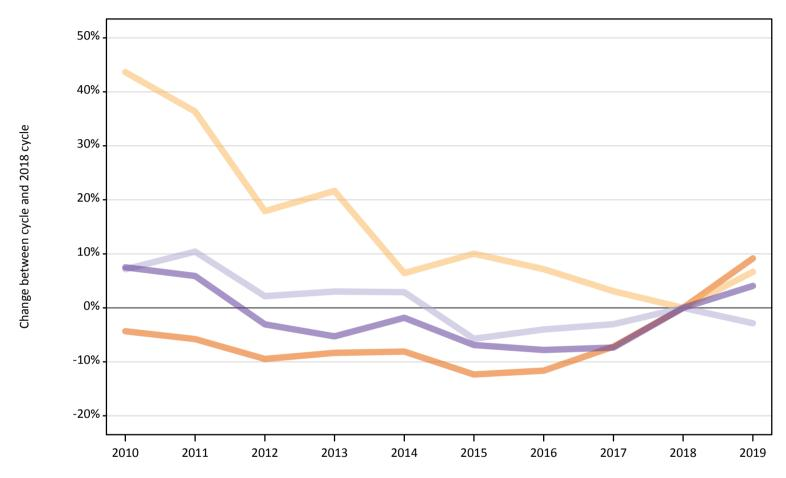
Applicant status and domicile group		2010	2011	2012	2013	2014	2015	2016	2017	2018	2019
First-time applicant	UK	-2%	-4%	-8%	-7%	-7%	-11%	-11%	-7%	0%	8%
	EU (excluding UK)	-10%	-8%	-13%	-11%	-7%	-5%	3%	-6%	0%	-1%
	Not EU	-35%	-31%	-25%	-21%	-13%	-13%	-11%	-11%	0%	6%
	All domiciles	-10%	-10%	-12%	-11%	-8%	-11%	-9%	-8%	0%	7%
Reapplicant	UK	-0%	11%	27%	31%	34%	25%	10%	1%	0%	12%
	EU (excluding UK)	13%	25%	12%	15%	14%	13%	18%	1%	0%	14%
	Not EU	-36%	-33%	-15%	-4%	-5%	-5%	-8%	-8%	0%	5%
	All domiciles	-4%	6%	20%	24%	27%	20%	8%	-1%	0%	11%
All	UK	-2%	-2%	-5%	-3%	-3%	-8%	-9%	-6%	0%	9%
	EU (excluding UK)	-8%	-6%	-11%	-10%	-6%	-4%	4%	-6%	0%	0%
	Not EU	-35%	-31%	-24%	-20%	-13%	-12%	-11%	-10%	0%	6%
	All domiciles	-10%	-9%	-9%	-8%	-5%	-8%	-8%	-7%	0%	7%

Note: The percentage change is not recorded in the above table for groups with fewer than 10 applicants in that cycle or in the 2018 cycle.

A.3.5 First-time applicants for courses with 15 October deadline by UK country of domicile

Difference between cycle and 2018 cycle

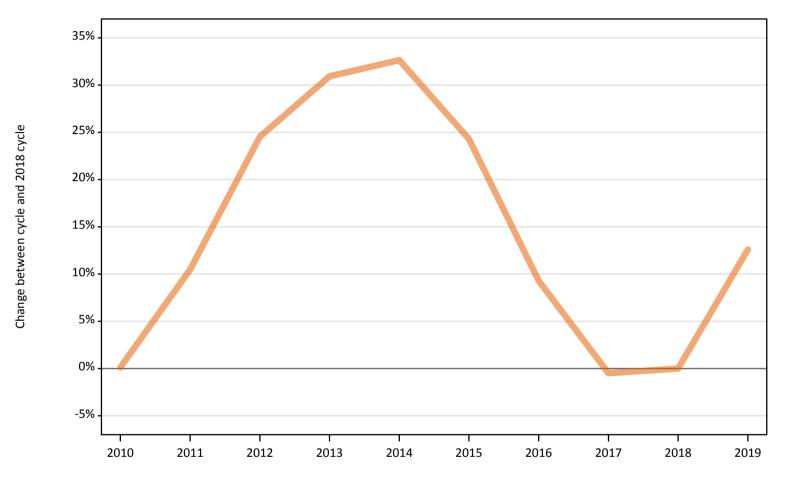




A.3.6 Reapplicants for courses with 15 October deadline by UK country of domicile

Difference between cycle and 2018 cycle





A.3.7 Applicants for courses with 15 October deadline by reapplication status and UK country of domicile

Applicant status and do	omicile group	2010	2011	2012	2013	2014	2015	2016	2017	2018	2019
First-time applicant	England	32,420	31,920	30,680	31,060	31,150	29,710	29,940	31,450	33,880	36,980
	Northern Ireland	1,160	1,100	950	980	860	890	870	830	810	860
	Scotland	1,880	1,930	1,790	1,800	1,800	1,650	1,680	1,700	1,750	1,700
	Wales	1,400	1,380	1,270	1,240	1,280	1,220	1,200	1,210	1,310	1,360
	UK	36,860	36,340	34,690	35,080	35,090	33,460	33,690	35,190	37,750	40,910
Reapplicant	England	3,760	4,150	4,670	4,910	4,980	4,670	4,100	3,740	3,750	4,230
	Northern Ireland	120	160	160	150	160	120	110	110	100	80
	Scotland	210	230	320	280	320	280	260	260	240	280
	Wales	140	140	200	180	200	190	170	150	130	150
	UK	4,220	4,670	5,340	5,520	5,650	5,260	4,640	4,240	4,220	4,740
All	England	36,180	36,070	35,350	35,970	36,120	34,370	34,040	35,190	37,640	41,210
	Northern Ireland	1,280	1,260	1,110	1,130	1,020	1,010	980	940	910	950
	Scotland	2,080	2,160	2,100	2,080	2,120	1,930	1,940	1,950	1,990	1,980
	Wales	1,540	1,520	1,470	1,410	1,480	1,400	1,370	1,360	1,440	1,510
	UK	41,080	41,010	40,030	40,600	40,740	38,720	38,330	39,440	41,970	45,650

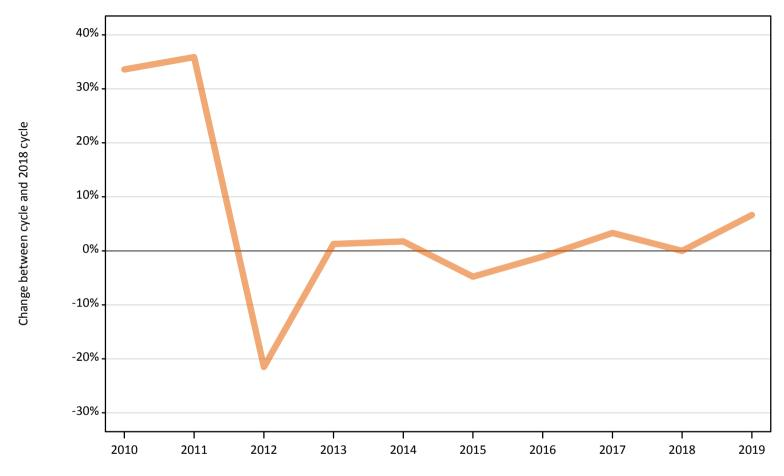
A.3.8 Applicants for courses with 15 October deadline by reapplication status and UK country of domicile Difference between cycle and 2018 cycle

Applicant status and d	Applicant status and domicile group		2011	2012	2013	2014	2015	2016	2017	2018	2019
First-time applicant	England	-4%	-6%	-9%	-8%	-8%	-12%	-12%	-7%	0%	9%
	Northern Ireland	44%	36%	18%	22%	6%	10%	7%	3%	0%	7%
	Scotland	7%	10%	2%	3%	3%	-6%	-4%	-3%	0%	-3%
	Wales	8%	6%	-3%	-5%	-2%	-7%	-8%	-7%	0%	4%
	UK	-2%	-4%	-8%	-7%	-7%	-11%	-11%	-7%	0%	8%
Reapplicant	England	0%	10%	25%	31%	33%	24%	9%	-0%	0%	13%
	Northern Ireland	18%	62%	58%	51%	59%	27%	15%	11%	0%	-15%
	Scotland	-13%	-2%	33%	18%	35%	19%	9%	8%	0%	20%
	Wales	2%	2%	49%	31%	49%	40%	26%	8%	0%	10%
	UK	-0%	11%	27%	31%	34%	25%	10%	1%	0%	12%
All	England	-4%	-4%	-6%	-4%	-4%	-9%	-10%	-7%	0%	9%
	Northern Ireland	41%	39%	22%	25%	12%	12%	8%	4%	0%	4%
	Scotland	5%	9%	6%	5%	7%	-3%	-2%	-2%	0%	-0%
	Wales	7%	6%	2%	-2%	3%	-3%	-5%	-6%	0%	5%
	UK	-2%	-2%	-5%	-3%	-3%	-8%	-9%	-6%	0%	9%

Note: The percentage change is not recorded in the above table for groups with fewer than 10 applicants in that cycle or in the 2018 cycle.

A.3.9 19 year old first-time applicants for courses with 15 October deadline by UK country of domicile Difference between cycle and 2018 cycle

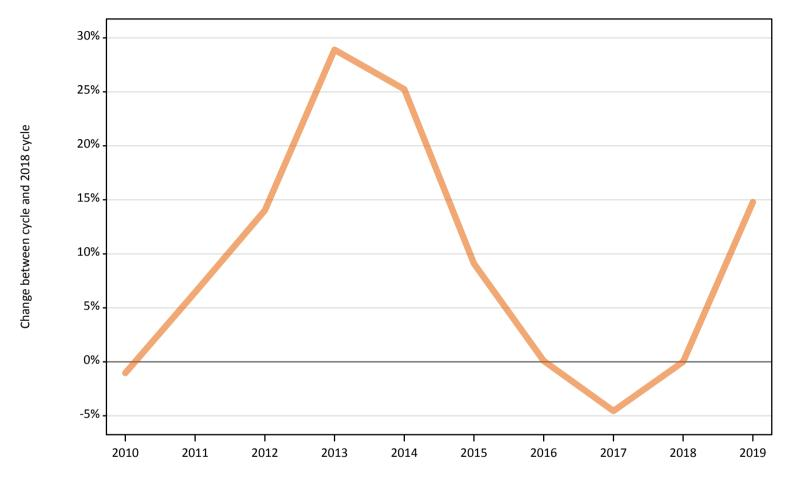




A.3.10 19 year old reapplicants for courses with 15 October deadline by UK country of domicile Difference between cycle and 2018 cycle

England
Northern Ireland
Scotland

Wales



A.3.11 19 year old applicants for courses with 15 October deadline by reapplication status and UK country of domicile

Applicant status and do	omicile group	2010	2011	2012	2013	2014	2015	2016	2017	2018	2019
First-time applicant	England	2,010	2,050	1,180	1,530	1,530	1,430	1,490	1,560	1,510	1,610
	Northern Ireland	50	60	20	20	20	30	30	30	20	30
	Scotland	170	200	180	150	170	170	170	200	220	220
	Wales	90	80	60	50	60	60	60	50	60	60
	UK	2,320	2,380	1,430	1,740	1,780	1,700	1,750	1,830	1,810	1,920
Reapplicant	England	2,220	2,380	2,550	2,890	2,800	2,440	2,240	2,140	2,240	2,570
	Northern Ireland	90	130	130	120	120	100	90	90	70	60
	Scotland	90	110	160	150	160	150	140	140	130	120
	Wales	80	80	120	90	100	100	80	60	60	80
	UK	2,480	2,710	2,960	3,240	3,190	2,790	2,540	2,420	2,500	2,840
All	England	4,230	4,430	3,740	4,410	4,340	3,880	3,730	3,690	3,750	4,180
	Northern Ireland	140	190	150	140	140	140	120	120	100	100
	Scotland	260	310	330	300	330	320	310	340	350	340
	Wales	170	160	180	140	160	160	140	110	120	150
	UK	4,800	5,090	4,390	4,990	4,970	4,490	4,300	4,260	4,310	4,760

A.3.12 19 year old applicants for courses with 15 October deadline by reapplication status and UK country of domicile Difference between cycle and 2018 cycle

Applicant status and d	Applicant status and domicile group		2011	2012	2013	2014	2015	2016	2017	2018	2019
First-time applicant	England	34%	36%	-22%	1%	2%	-5%	-1%	3%	0%	7%
	Northern Ireland	122%	157%	-30%	-22%	-13%	48%	35%	26%	0%	35%
	Scotland	-22%	-9%	-20%	-32%	-21%	-21%	-21%	-10%	0%	1%
	Wales	53%	37%	3%	-15%	-7%	0%	3%	-17%	0%	3%
	UK	29%	32%	-21%	-4%	-1%	-6%	-3%	1%	0%	6%
Reapplicant	England	-1%	6%	14%	29%	25%	9%	0%	-5%	0%	15%
	Northern Ireland	22%	81%	81%	63%	65%	43%	25%	22%	0%	-11%
	Scotland	-28%	-13%	22%	19%	24%	15%	5%	10%	0%	-4%
	Wales	35%	33%	92%	47%	73%	60%	27%	-5%	0%	40%
	UK	-1%	8%	18%	30%	27%	12%	2%	-3%	0%	14%
All	England	13%	18%	-0%	18%	16%	4%	-0%	-1%	0%	12%
	Northern Ireland	46%	99%	54%	42%	46%	44%	27%	23%	0%	0%
	Scotland	-24%	-11%	-4%	-13%	-4%	-7%	-11%	-2%	0%	-1%
	Wales	44%	35%	48%	16%	34%	30%	15%	-11%	0%	22%
	UK	12%	18%	2%	16%	15%	4%	-0%	-1%	0%	11%

Note: The percentage change is not recorded in the above table for groups with fewer than 10 applicants in that cycle or in the 2018 cycle.

A.3.13 Technical notes and definitions

Applicants have been able to submit applications for all 2019 courses since early September.

15 October is the 'equal consideration' deadline for most Medicine/Dentistry/Veterinary courses and courses at the universities of Oxford and Cambridge.

This statistical release covers applicants that have applied for courses with a 15 October deadline and is a near complete measure of the demand for the courses covered by the deadline.

Counts of the number of applicants reported have been rounded to the nearest 10 applicants, this may result in instances where totals do not equal the sum of the components. Proportional changes have been rounded to the nearest whole percentage point.

In 2009, the Canary Islands classification changed from Not EU to EU (excluding UK). In order to present an accurate time series, the Canary Islands have been consistently classified as EU (excluding UK). This will result in differences with data published prior to 2010.

Age

This statistical release uses country-specific age definitions which align with the cut off points for school/college cohorts within the different administrations of the UK. For England and Wales ages are defined on the 31 August, for Northern Ireland on the 1 July and for Scotland on the 28 February the following year. Defining ages in this way matches the assignment of children to school cohorts. For applicants outside of the UK the cohort cut off for England and Wales has been used.

Applicant

A person who has made an application in the UCAS system during the cycle reported (including applications for deferred entry). Records of prior acceptance (RPAs) are excluded.

Application

An application to a course at a provider made by an applicant in the UCAS main scheme. Applicants may make up to five main scheme applications.

Country of provider

An applicant may be counted once for each provider country they have applied to in the main scheme. If an applicant has applied to providers in multiple countries then the applicant is counted once within each country of provider applied to.

Domicile

Declared area of permanent residence. The Channel Islands and the Isle of Man have been assigned as 'Not EU'.

Ethnic group

High level grouping of ethnic origin as declared by the applicant: 'Asian', 'Black', 'Mixed', 'White', 'Other', 'Unknown'.

First time applicant

An applicant that did not apply to the UCAS scheme in the previous cycle.

Main scheme

The main UCAS application scheme through which up to five providers/courses can be applied to. This opens in September and closes to new applications on 30 June the following year.

Reapplier

An applicant that applied to the UCAS scheme in the previous cycle.

Sex

As declared by the applicant.

SIMD 2016

Scottish Index of Multiple Deprivation identifies small area concentrations of multiple deprivation across all of Scotland, providing a relative measure of deprivation among small areas (data zones). In this report, the SIMD 2016 has been used to group areas in each year in the times series.

POLAR3

Developed by HEFCE and classifies small areas across the UK into five groups, according to their level of young participation in HE. Each of these groups represents around 20 per cent of young people, and is ranked from quintile 1 (areas with the lowest young participation rates, considered as the most disadvantaged) to quintile 5 (highest young participation rates, considered most advantaged).

POLAR4

Developed by HEFCE and classifies small areas across the UK into five groups, according to their level of young participation in HE. Each of these groups represents around 20 per cent of young people, and is ranked from quintile 1 (areas with the lowest young participation rates, considered as the most disadvantaged) to quintile 5 (highest young participation rates, considered most advantaged). POLAR4 is the most recent version of the POLAR classification, and is available for the first time in UCAS? reporting since its launch in 2017.

Tariff Group of provider

Providers are grouped as higher, medium or lower tariff based on their average levels of attainment of their accepted applicants (summarised through UCAS Tariff points) in recent cycles. Each group of providers accounted for around a third of all UK 18 year old acceptances in recent cycles.

Subject group

The JACS3 classification used to classify courses into subject groups.